

## Introduction

Amenity, aesthetics and leisure are a vital part of the structure and tempo of our world. Barenbrug has an unsurpassed range of turf solutions for robust sporting activities, landscaping and pleasure pursuits. Many turf options are also crucial to support horticultural activities or to provide a good option for open spaces instead of pavement or bitumen. The backyard is an Australian institution, and there are few better ways to spend casual time than on a nicely grassed home lawn whether in peaceful solitude or with friends and family.

Getting a new lawn right is very satisfying. It should not be taken on lightly however, and there are some important things to consider and do to help ensure best results. Spring and autumn are ideal times to plant lawn seed as there is usually adequate moisture and warm temperatures. Avoid very cold and hot dry months particularly if water restrictions are in place as germinating lawn seed must not be allowed to dry out. Sow seed at the rate recommended on the container.

The most important decision when establishing turf is choosing the correct variety or mix. However it is not always easy selecting the right seed blend that suits your situation and the desired outcome.

A few basic things to consider as part of your decision making process:

- Suitability to climatic region
- Quality of varieties
- Time of year when sowing
- Drought tolerance/water use
- Irrigation setup

- Wear tolerance
- Germination time
- Maintenance
- Shade.



Barenbrug's Curator turf and lawn range has been specifically designed to suit variations in the Australian climate. Each blend has been developed to meet specific purposes including home lawns, shaded and drought affected areas, nature strips, landscaped regions, sports fields and soil erosion control. Each mix contains high quality seed with a minimum of 85% germination rates, providing the assurance you're receiving the highest genetic and physical quality.

The Curator range is available in 25kg and 5kg pack sizes for convenience.





## **Contents**

Introduction	2
Curator selection chart	4
Cool season & temperate lawns	& turf
Hardwearing	5
Village Green	5
The Shady One	6
The Perfectionist	6
Watersaver Turf Blend	7
Fine Fescue Truffle Mix	7
Plantation Inter-Row Blend	8
Mow Saver Blend	8
Sportsfield	9
Turf custom mixes	9
Curator attributes chart	10–11
Starting a new lawn	12–13
RTF Tall Fescue	14
Warm season Curator and turf v	arieties
Monaco & Maya seeded couch	15
C4 Lawn	16
Super-Tuff Couch	16
Turf Kikuyu	17
Super-Tuff Kikuyu	17
Carpet Grass	18
Pensacola Bahia	18
Queensland Blue Couch	19
Zoysia	19
Contacts	Back


Curator Turf Seed Guide Edition 2.1

## **Curator selection chart**

Summer heat		Winter conditions		Desired use		Best for		Suitable species and variety		Page
			>	General purpose	>	Reliable good looking lawn		Hardwearing Curator quality turf	>	5
						Budget option, speedy establishment		Village Green Curator quality turf		5
			>	Lawn, parks and large areas		Fine lawn with shaded areas		The Shady One Curator quality turf		6
Summer mild					>	Premium lawn with good care available	>	The Perfectionist Curator quality turf	>	6
(most days < 32°C)	< 32°C) winter, frosty	winter,				Low maintenance, fine lawn		Fine Fescue Truffle Mix Curator quality turf	>	7
					7					
					>	Low maintenance and dry tolerant	>	Mow Saver Blend Curator quality turf		8
			>	Horticulture	>	Winter growth and dry tolerant		Plantation Inter-row Blend Curator quality turf		8
			>	Sporting areas	>	High wear and winter sports		Sportsfield Curator quality turf		5
	>		>	General purpose	>	Deep rooted, warm and dry sites		Watersaver Turf Blend Curator quality turf	>	7
Summer hot (many days > 35°C)			>	Fine lawn	>	New or oversowing		C4 Lawn Curator quality turf		16
			>	General purpose	>	Open spaces or winter seeding droughted lawns		Super-Tuff Couch Curator quality turf		16
						Aggressive ground cover		Super-Tuff Kikuyu Curator quality turf	>	17

# Hardwearing Curator quality turf

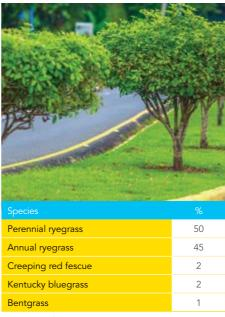
A tough blend designed to last under harsh weather conditions and rugged use. Hardwearing blend germinates and establishes quickly and is highly recommended for high wear situations such as children's play areas and general back and front yards.



Contains starter fertiliser. Sow at 3-4kg /100m<sup>2</sup>

# Village Green Curator quality turf

Village Green is a rapid establishing, hard wearing and economical all-purpose blend. It is suited to all lawns, nature strips, parklands and for general erosion control. It combines the ease of establishment with management, to make an all-purpose blend for any season. Perfectly suited to landscapers for fast results on disturbed areas.



Sow at 3-4kg /100m<sup>2</sup>

## The Shady One Curator quality turf


A blend selected for shade tolerance where other varieties may struggle. Produces a fine, low growing lawn that cuts to a dense swath with dark green colour. It is also suitable for sunny areas. An ideal blend for garden areas with part or full shade, requiring a fine looking lawn.



Contains starter fertiliser. Sow at 3-4kg /100m<sup>2</sup>

## The Perfectionist Curator quality turf

The Perfectionist blend is highly recommended for medium to large spaces requiring a nice dark green lawn. A durable blend for fine leaf lawns/turf producing a fast establishing, quality turf surface



Contains starter fertiliser. Sow at 3-4kg /100m<sup>2</sup>

## Watersaver Turf Blend Curator quality turf

A dark green deep rooted, disease tolerant blend. It has good wear tolerance and suits most soil types. An ideal choice for home lawns


Watersaver Turf Blend is also suitable for oversowing or patching up fescue based laid-sod lawns.



Contains starter fertiliser. Sow at 3-4kg /100m<sup>2</sup>

## Fine Fescue Truffle Mix Curator quality turf


This blend contains 100% fine fescues and has been designed for low growing, low maintenance areas. With its short stature and shade tolerance, it is suitable for sites that require minimal inputs, and reduced mowing frequency such as trufferies, some orchard groves and vineyard situations, cemeteries and grass airstrips.



Sow at 1.5-2.5 kg /100m<sup>2</sup>

## Plantation Inter-row Blend Curator quality turf


Curator Plantation Blend is a winter active, semi summer dormant inter-row blend. It is specifically designed for plantation seeding including vineyards and orchards. It has winter growth and recovery providing wear tolerance for plantation machinery. Extreme drought tolerance provides a long term stand that won't require reseeding.



Sow at  $0.5-1.5kg / 100m^2$ 

## Mow Saver Blend Curator quality turf

Curator Mow Saver is ideal for situations requiring minimal maintenance. This blend has improved drought tolerance and lower mowing requirements, making it perfectly suited to berry farms, vineyard inter-rows, cemeteries and industrial or estate situations that require infrequent maintenance once established.



Sow at 1.5-2.5kg /100m<sup>2</sup>

# **Sportsfield**Curator quality turf

This blend has been designed specifically for use on sportsfields. This fine leaf ryegrass blend has fast germination complemented with high wear and recovery characteristics. It can be used for permanent cool season grounds or to oversow couch fields for winter wear.



Sow at 3-4kg /100m<sup>2</sup>

### Turf custom mixes

The Curator Turf range will suit many situations and applications. There are however sometimes different expectations, conditions and use pattern requirements for turf and lawns.

Barenbrug has expertise in developing appropriate solutions for uses such as specific inter-row horticulture ground covers, roadsides, mine rehabilitation, race-tracks, ovals, and golf courses.

We welcome the opportunity to develop tailored packages for your specific sports, environmental or horticultural applications. A full range of custom blend options are available.

Please get in touch with your Barenbrug Territory Manager to develop turf blends for specific situations.

## **Curator attributes chart**

	Hardwearing	Village Green	The Shady One	The Perfectionist	Watersaver Turf Blend	
Contains 10% starter fertiliser	Yes	No	Yes	Yes	Yes	
Establishment speed	Very fast	Very fast Medium/		Medium/ fast	Medium	
Wear/tear and self-repair	Good	Good	Fair-good	Good	Very good	
Ornamental effect	Good	Fair	Excellent	Excellent	Very good	
Mowing frequency	High	High	Low - moderate	Moderate	Low - moderate	
Frost-sensitive	No	No	No No		No	
Drought tolerance	Fair - moderate	Fair	Moderate	Fair	Good	
Sow rates/100m²	3–4kg	3–4kg	3–4kg	3–4kg	3–4kg	
Sandy soil	No	No	Possibly	No	Yes	
Heavier clay soil	Yes	Yes	Yes	Yes	Yes	
Ideal sowing times	Year round - autumn and spring	Avoid summer	Autumn and spring	Autumn and spring	Autumn and spring	
Page number:	5	5	6	6	7	

	ne Fescue uffle Mix	Plantation Inter-row	Mow Saver Blend	Sportsfield	C4 Lawn	Super-Tuff Couch	Super-Tuff Kikuyu
	No	No	No	No	No	Yes	Yes
	Slow	Fast	Medium	Fast	Fast	Medium	Medium
	Good	Good	Good	Very good	Good	Summer good	Summer good
I	Excellent	Medium	Good	Good	Fair	Good	Fair
\	/ery low	Moderate in winter	Low	Moderate	Moderate	Mod - high in summer	Higher in summer
	No	No	No	No	Yes	Moderate	Moderate
	Good	Excellent	Medium	Fair	Excellent	Good	Good
1	.5–2.5kg	0.5–1.5kg	1.5–2.5kg	3–4kg	1–3kg	3–4kg	3–4kg
	Yes	Yes	Yes	Yes	Yes	Yes	Yes
	Yes	Yes	Yes	Yes	Yes	Yes	Possibly
au	Early tumn and spring	March - June ideal and spring	March - mid May ideal and spring	March - June ideal and spring	Year round (warm areas only)	Spring and mid summer	Spring and mid summer
	7	8	8	9	16	16	17

## Starting a new lawn

Lawn seed is a prime example of "you get what you pay for", all Barenbrug turf mixes use quality seed products which have a minimum germination rate of 85%. Cheaper options often contain components that are only included to keep the price down. This can impact the overall result with the cheaper components lacking the quality and germination level required for a successful lawn. Below are some guidelines to help you establish your new lawn.

	Preparation	Successful lawn establishment requires a fine, well prepared seedbed free of weeds and other obstructions.
	Sowing Times	Spring and autumn are ideal times to plant lawn seed as there is usually adequate moisture and warm temperatures.
	Watering	Keep the soil moist at all times while the seed is germinating. Especially in the first five days it may be necessary to water for short periods several times a day if it is hot and dry.
	Mowing	Getting the mowing right for new lawns will help set up your lawn for the future.
20 S	Fertilising	The best time to fertilise is generally before a period of good rainfall in autumn and spring, however it is best to follow the instruction of the fertiliser supplier. For further advice contact your local distributor.



- Remove all weeds and other grass types with a broad spectrum herbicide and leave for 10-14 days
  to ensure that all weeds have been killed.
- Remove any lumps, rocks, rubbish and plant material.
- Loosen the soil to a depth of 8cm and make the surface as even as possible avoiding humps and hollows where water will sit.
- Install watering and/or drainage systems at this stage.
- Sandy soil will require organic matter and clay soil with require gypsum.
- A new house site may have very little topsoil and may require topsoil to be added.
- Sow the seed at the rate recommended on the Curator seed container.
- Seed should be broadcast on the surface and then raked lightly into the soil providing good seed to soil contact, a lawn starter fertiliser should be incorporated at this time.
- Keep some seed in reserve to patch up any areas that were missed or get damaged while the lawn is establishing.
- Keep soil damp as germinating lawn seed should not be allowed to dry out for long periods.
- Avoid the very cold and hot dry months particularly if water restrictions are in place.
- Once the lawn has started to grow, water daily and then reduce watering as the lawn becomes established.
- It is better to water deeply once or twice a week to encourage deeper root growth then to sprinkle daily which will cause shallow rooting that will not sustain the lawn during drier periods.
- A wetting agent additive will help with water and nutrient retention.
- Do not water in the heat of the day and avoid night watering as this may encourage fungal diseases.
- Early morning or late afternoon are good times.
- Mow new lawns when the grass is 8-10cm high taking off only the top one third of the plant.
- Young grass can be damaged by close mowing.
- Do not mow when the grass and ground are damp and be careful not to drag the mower around corners as this can pull out the young plants.
- For established lawns no more than one third of the leaf should be removed each time, also increasing the mower height can allow the root system of the grass to develop and maintain grass density.
- Let the length of the grass determine when it is time to mow.

## RTF® (Rhizomatous Tall Fescue)

RTF® is a unique Turf Type Tall Fescue selected for superb colour, texture, disease resistance and self repairing capabilities. Its deep rooting system enables RTF to tolerate drought and heat exceptionally well. RTF lawn seed will grow beautifully in sun or shade allowing you to mow close and decrease your lawn maintenance.

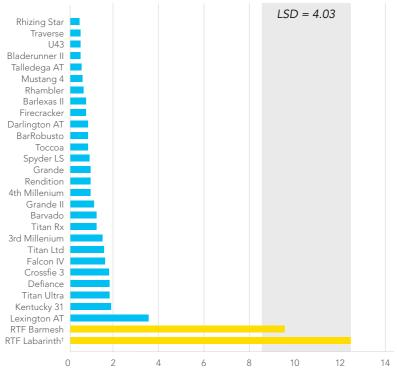






### Rhizomatous Index\*

RTF® is the only true self repairing turf tall fescue



\*percent of plants with rhizomes x number of rhizomes/plant x rhizome length  $^{\dagger}$ original parent of RTF

## Warm-season turf

The success of planting cool or warm-season grasses, lies in timing your seeding to suit your grasses optimal growth periods. As a rule cool season species best period of growth is between 30–40 days prior and post frosts and for warm season species when soil temperatures are rising above 16 degrees in spring.

### Monaco Bermudagrass (couch)

Exclusively from Barenbrug, Monaco is a synthetic variety produced by the intercrossing of five clonal parent lines for quality and performance. Monaco is excellent for use on golf courses, sports turf, and higher quality lawns. It has excellent density and wear tolerance. Bred for a genetically darker green colour, it also has quicker spring green-up, high colour retention, and winter hardiness, Monaco will make a great addition to your landscape!

**Sowing rate:** 0.5–1kg/100m<sup>2</sup>

# **Transcontinental** Bermudagrass (couch)

Transcontinental represents a new generation of improved turf quality, colour and performance. With improved cold tolerance for winter survival, it has been used in the NSW in full golf course fairway conversions with great success.

Sowing rate: 1kg/100m<sup>2</sup>

### Maya Bermudagrass (couch)

Rated one of the top varieties in the independent trials. Maya is a new variety of seeded bermudagrass from Barenbrug. In the NTEP (National Turfgrass Evaluation Program) trials Maya scored exceptionally well for improved turf performance, disease resistance, excellent colour and leaf texture. Being a seeded variety Maya will establish into a superior bermudagrass turf and has a wide range of adaptation.

Sowing rate: 0.5–1kg/100m<sup>2</sup>



Monaco and Maya sportsfield - ACT

# **C4 Lawn**Curator quality turf

The C4 lawn blend is a combination of drought tolerant AgriCOTE
Bermudagrass and quick establishing ryegrass for autumn/winter applications.
The C4 lawn blend is designed to provide long term Bermudagrass cover, providing fast establishing dark green winter cover with the inclusion of turf perennial ryegrass. Suitable for lawn mixes during the autumn/winter period.



Sow at 1-3kg /100m<sup>2</sup>

## Super-Tuff Couch Curator quality turf

Super-Tuff couch is an economical blend of couch (Bermudagrass) with the added benefits of a companion grass. This dual action blend offers the homeowner or turf manager the fast establishment of ryegrass plus long-term persistence, water-saving and fine textured features of couch.



Contains starter fertiliser. Sow at 3-4kg /100m<sup>2</sup>

### 0

## Turf Kikuyu Pennisetum clandestinum

Kikuyu is a versatile and popular turf species for roadsides, nature strips, lawns, sporting fields and other public areas requiring soft-leaved drought tolerant turf. Preferring full sun, kikuyu is renowned for its strong rhizome growth during summer. It can tolerate some soil salinity and salt spray making it an excellent choice along coastal parks and foreshore turf areas.

### Kikuyu features

- Warm-season turf grass light green colour
- Excellent for erosion control
- Prefers full sun
- Excellent drought tolerance with some salt tolerance
- Preferred lawn mow height 25–50 mm
- Medium traffic tolerance
- Enhanced by AgriCOTE seed treatment

### Sowing

Spring & Summer 0.5–1.5kg/100m² 1–5mm depth

### Super-Tuff Kikuyu Curator quality turf

Super-Tuff Kikuyu is an economical blend of turf kikuyu with the added benefits of a companion grass. This dual action blend offers the homeowner fast establishment of ryegrass plus the long-term persistence and water-saving features of kikuyu.



Contains starter fertiliser. Sow at 3-4kg /100m<sup>2</sup>

## Other warm season turf grasses

## Carpet Grass Axonopus fissifolius

Narrow leaf Carpet Grass is a perennial creeping grass which makes a dense turf with shiny leaves. It is a low-profile, low maintenance grass which has the ability to perform well in a wide variety of soil conditions. It may become or be used as a dominant species in lower fertility situations.

Carpet grass is suited to the tropics, sub tropics and some warmer temperate regions. Carpet grass performs very well in the shade and can also grow in full sun making it very adaptable species. Because of its prostrate growth and dense turf, carpet grass can be used as a straight lawn seed or in a mixtures with other warm climate grasses for interrow situations, erosion control, and playing fields.



**Sowing**Spring & Summer
1kg/100m<sup>2</sup>
5mm depth

## Pensacola Bahia Paspalum notatum

Pensacola Bahia grass is the most popular variety of Bahia. It has long, slim (narrow) leaves with a root system to depths of 2 meters. Pensacola has better cold-tolerance than other Bahia's and excellent drought-resistant with better shade tolerance than bermudagrass. In southern Queensland, it is a major perennial grass weed species in parks and urban open space areas.

Pensacola bahia's ability to withstand drought better than most other grasses makes it well suited to low maintenance areas with limited irrigation. It is used turf situations such as roadsides, lawns, inter-rows situations and airports. Seeds can take a longer time to germinate, but once established, Pensacola becomes a dominant turf species due to its robust root system and dense mat of stolons and rhizomes.



Sowing Spring & Summer 3–4kg/100m<sup>2</sup> 5mm depth



## Queensland Blue Couch Digitaria didactyla

Queensland blue couch is an excellent choice to produce a soft, fine leaf grass lawn which as its name suggests has a blue-green tinge. It is ideal for tropical and sub-tropical areas, where it grows well on a wide range of neutral to acid soils.

In Queensland, it is tolerant of very acid soils (pH 5.5 and lower) and is a very dominant grass when compared to other warm season varieties, particularly under low fertility conditions. It has good drought tolerance and recovers well from drought following rainfall events.

QLD blue couch doesn't have great shade tolerance when compared to other warm season varieties. It is however tolerant of temporary waterlogging.



## Sowing

Spring & Summer 1kg/100m<sup>2</sup> 1–5mm depth

# **Zoysia** *Zoysia japonica*

Zoysia is a very slow growing low maintenance grass. This means less time mowing, and despite having runners that allow the grass to spread, it won't be overtaking lawns or inter-row situations too quickly.

Zoysia is hardy and can withstand heavy use, being very resistant to damage. Zoysia doesn't need an overly fertile soil or a strict fertiliser regime to perform. Zoysia turf is an excellent choice for shade, coping well with 40% shade for wear areas, and 50% shade for low wear areas perfect for grassed areas that have overhanging foliage.



Sowing

Spring & Summer 1kg/100m<sup>2</sup> 1–5mm depth

# For more information please contact your local Territory Manager:

## North Queensland and Northern Territory

Greg Forsyth

- T 0437 867 567
- E gforsyth@barenbrug.com.au

#### Central Queensland

Kate Ludwig

- T 0427 010 757
- E kludwig@barenbrug.com.au

## South West Queensland and Darling Downs

Chris Collyer

- T 0427 007 900
- Eccollyer@barenbrug.com.au

## South East Queensland and Burnett

Arthur Salisbury

- T 0413 442 816
- E asalisbury@barenbrug.com.au

#### Northern New South Wales Slopes and Tablelands

Marty Conroy-Jaeger

- T 0427 010 854
- E mconroyjaeger@barenbrug.com.au

### **North Coast New South Wales**

Sam Adams

- T 0497 252 146
- E sadams@barenbrug.com.au

#### Central West New South Wales

Cara Metcalf

- T 0487 535 267
- E cmetcalf@barenbrug.com.au

#### **Summer Crop Specialist**

Kerry McKenzie

- T 0456 255 127
- E kmckenzie@barenbrug.com.au

### Commercial Manager Northern Region

Adam Firth

- T 0413 442 809
- E afirth@barenbrug.com.au

#### Western Australia

Tim O'Dea

- T 0429 203 505
- E todea@barenbrug.com.au

#### South Australia

Aston Barr

- T 0439 496 026
- E abarr@barenbrug.com.au

### Western and Central Victoria

Mark Rouse

- T 0413 442 804
- E mrouse@barenbrug.com.au

#### Hunter Valley and South Coast New South Wales

Adam Meusburger

- T 0428 760 301
- 0420 700 301

### E ameusburger@barenbrug.com.au

## Southern New South Wales and North East Victoria

Shayne Mathews

- T 0409 709 455
- E smathews@barenbrug.com.au

#### Northern Victoria and Western Riverina

Reece Hardwidge

- T 0428 178 719
- E rhardwidge@barenbrug.com.au

### **Gippsland Victoria**

**Angus Olding** 

- T 0438 736 943
- E aolding@barenbrug.com.au

### Tasmania

Dwayne Schubert

- T 0437 952 112
- E dschubert@barenbrug.com.au

### Commercial Manager Southern Region

Tim Pepper

- T 0417 500 911
- E tpepper@barenbrug.com.au

Disclaimer: The information presented in this publication is offered in good faith, based on seed industry data and relevant advice. Every effort has been made to ensure accuracy and freedom from error. Barenbrug, its agents or advisors, accepts no responsibility for any loss or actions arising from viewing the publication's content. Copyright Barenbrug © 2023 Applicable Barenbrug's varieties are protected under the PBR Act 1994

